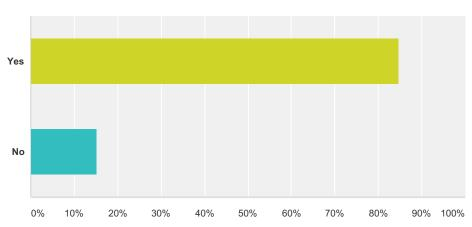
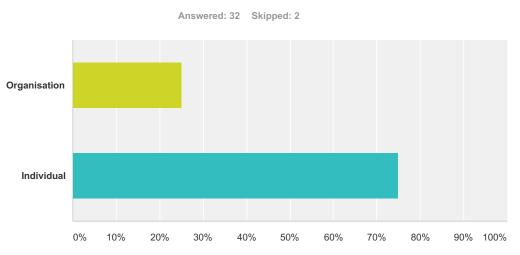
#### Q1 Have you read the Draft Homelessness Strategy 2017-2022?

Answered: 33 Skipped: 1

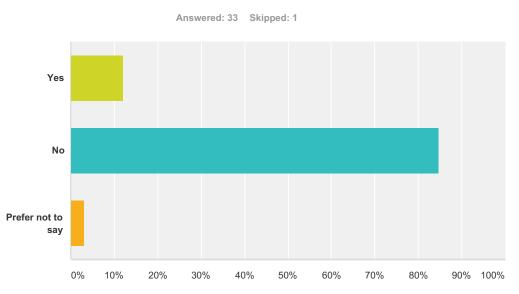


Answer Choices	Responses
Yes	<b>84.85%</b> 2
No	15.15%
Total	3

## Q2 Are you an organisation or an individual



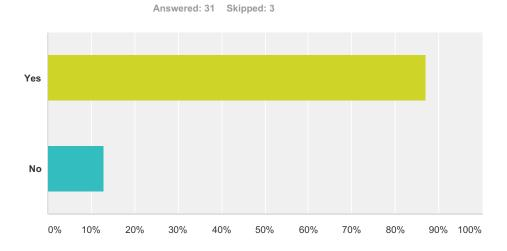
Answer Choices	Responses
Organisation	<b>25.00%</b> 8
Individual	<b>75.00%</b> 24
Total	32



### Q3 Have you ever been homeless?

Answer Choices	Responses	
Yes	12.12%	4
No	84.85%	28
Prefer not to say	3.03%	1
Total		33

Q4 Are the 4 themes we have identified as priorities the right ones for West Devon & South Hams? For clarity these are:Understanding the true cost of homelessnessAccess to ServicesAccess to HousingHealth & Wellbeing



 Answer Choices
 Responses

 Yes
 87.10%
 27

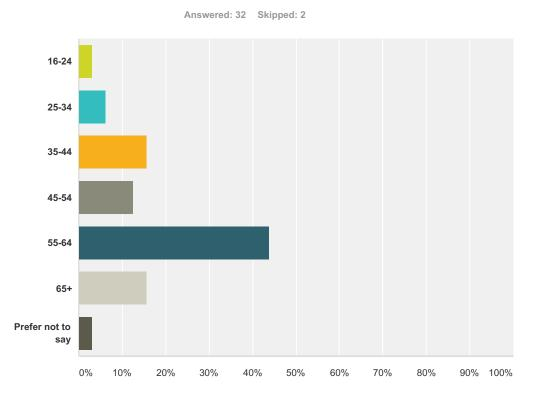
 No
 12.90%
 4

 Total
 S
 31

# Q5 Please give your comments on the strategy

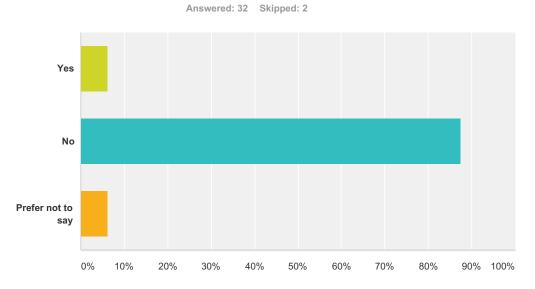
Answered: 19 Skipped: 15

#### Q6 From the list of age bands below, please indicate the category that includes your current age in years.



Answer Choices	Responses	
16-24	3.13%	1
25-34	6.25%	2
35-44	15.63%	5
45-54	12.50%	4
55-64	43.75%	14
65+	15.63%	5
Prefer not to say	3.13%	1
Total		32

Q7 The Equality Act 2010 generally defines a disabled person as someone who has a mental or physical impairment that has a sbubstantial and long-term adverse effect on the persons ability to carry out normal day to day activities.Do you consider yourself to have a disability according to the definition in the Equality Act



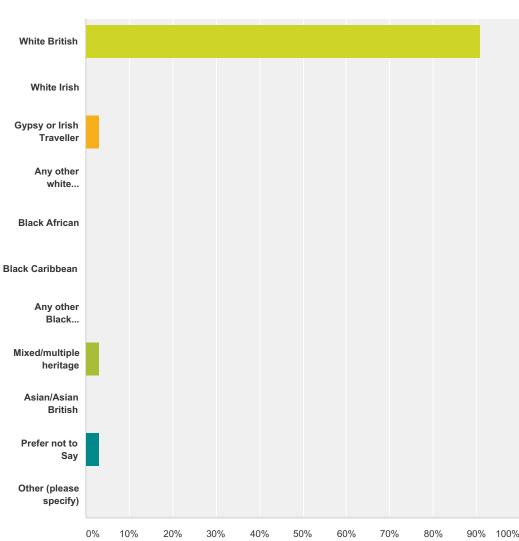
 Answer Choices
 Responses

 Yes
 6.25%
 2

 No
 87.50%
 28

 Prefer not to say
 6.25%
 2

 Total
 Second Se



	0%	10%	20%	30%	40%	50%	60%	70%	80%	90%	100%
Answer Choices								R	esponses	6	
White British								9	0.91%		
White Irish								0	.00%		
Gypsy or Irish Traveller								3	.03%		
Any other white background								0	.00%		
Black African								0	.00%		

0.00%

0.00%

3.03%

0.00%

3.03%

Black Caribbean

Any other Black background

Mixed/multiple heritage

Asian/Asian British

Prefer not to Say

30

0

1

0

0

0

0

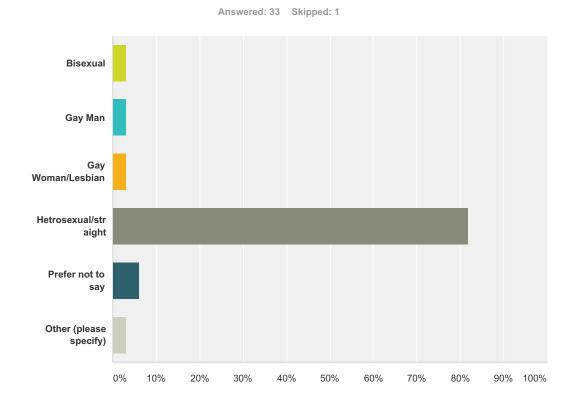
1

0

1

#### Q8 What is your ethnic group? Answered: 33 Skipped: 1

Other (please specify)	0.00%	D
Total	33	

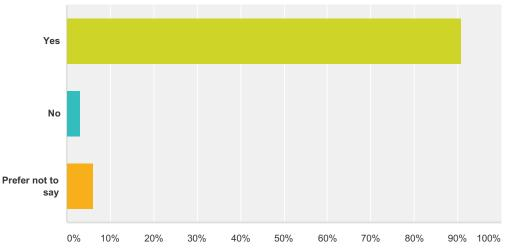


### Q9 What is your sexual orientation?

Answer Choices	Responses	
Bisexual	3.03%	1
Gay Man	3.03%	1
Gay Woman/Lesbian	3.03%	1
Hetrosexual/straight	81.82%	27
Prefer not to say	6.06%	2
Other (please specify)	3.03%	1
Total		33

## Q10 Is your gender identity the same as the gender assigned to you at birth?

Answered: 33 Skipped: 1



Answer Choices	Responses	
Yes	90.91%	30
No	3.03%	1
Prefer not to say	6.06%	2
Total		33